

Cycle Quietway Route Consultation: Summary report

This report was created on Friday 09 September 2016 at 16:48.

The consultation ran from 30/06/2016 to 30/08/2016.

Contents

| Question 1: What is your name? | |
|--|---|
| Name | 1 |
| Question 2: What is your email address? | 1 |
| Email | 1 |
| Question 3: If you are responding on behalf of an organisation, business or campaign, please provide us with the name: | 1 |
| Organisation | 1 |
| Question 4: What is your postcode? | 1 |
| Postcode | 1 |
| Question 5: How did you hear about this consultation? | 2 |
| hear | 2 |
| If Other, please state below | 2 |
| Question 6: Overall, do you support LBHF's proposal for the East Acton to Kensington Quietway? | 2 |
| support | 2 |
| Question 7: Do you support the creation of a segregated cycle track along Mitre Way? | 3 |
| segregated | 3 |
| Question 8: Do you support the creation of a new shared use track in the southern part of Wormwood Scrubs? | 3 |
| shared use | 3 |
| Question 9: Do you support proposed changes to Fitzneal Street to make the route safer for cyclists? | 4 |
| fitzneal | 4 |
| Question 10: Do you have any further comments about our overall proposals? | 4 |
| comments | 4 |
| Additional comments | 5 |

Question 1: What is your name?

Name

There were 45 responses to this part of the question.

Question 2: What is your email address?

Email

There were **36** responses to this part of the question.

Question 3: If you are responding on behalf of an organisation, business or campaign, please provide us with the name:

Organisation

There were ${\bf 5}$ responses to this part of the question.

Question 4: What is your postcode?

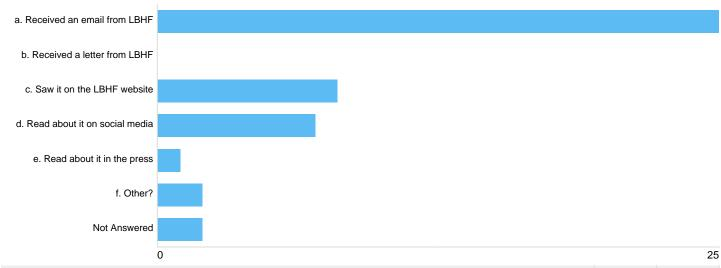
Postcode

There were **45** responses to this part of the question.



Question 5: How did you hear about this consultation?

hear



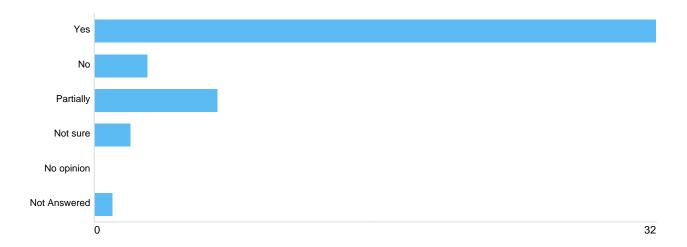
| Option | Total | Percent |
|----------------------------------|-------|---------|
| a. Received an email from LBHF | 25 | 55.56% |
| b. Received a letter from LBHF | 0 | 0% |
| c. Saw it on the LBHF website | 8 | 17.78% |
| d. Read about it on social media | 7 | 15.56% |
| e. Read about it in the press | 1 | 2.22% |
| f. Other? | 2 | 4.44% |
| Not Answered | 2 | 4.44% |

If Other, please state below

There were ${\bf 3}$ responses to this part of the question.

Question 6: Overall, do you support LBHF's proposal for the East Acton to Kensington Quietway?

support






| Option | Total | Percent |
|--------------|-------|---------|
| Yes | 32 | 71.11% |
| No | 3 | 6.67% |
| Partially | 7 | 15.56% |
| Not sure | 2 | 4.44% |
| No opinion | 0 | 0% |
| Not Answered | 1 | 2.22% |

Question 7: Do you support the creation of a segregated cycle track along Mitre Way?

segregated



| Option | Total | Percent |
|--------------|-------|---------|
| Yes | 37 | 82.22% |
| No | 2 | 4.44% |
| Partially | 2 | 4.44% |
| Not sure | 2 | 4.44% |
| No opinion | 2 | 4.44% |
| Not Answered | 0 | 0% |

Question 8: Do you support the creation of a new shared use track in the southern part of Wormwood Scrubs? shared use





| Option | Total | Percent |
|--------------|-------|---------|
| Yes | 34 | 75.56% |
| No | 3 | 6.67% |
| Partially | 6 | 13.33% |
| Not sure | 2 | 4.44% |
| No opinion | 0 | 0% |
| Not Answered | 0 | 0% |

Question 9: Do you support proposed changes to Fitzneal Street to make the route safer for cyclists?

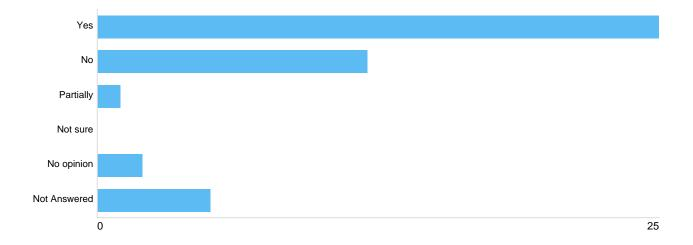
fitzneal



| Option | Total | Percent |
|--------------|-------|---------|
| Yes | 36 | 80.00% |
| No | 3 | 6.67% |
| Partially | 3 | 6.67% |
| Not sure | 3 | 6.67% |
| No opinion | 0 | 0% |
| Not Answered | 0 | 0% |

Question 10: Do you have any further comments about our overall proposals?

comments





| Option | Total | Percent |
|--------------|-------|---------|
| Yes | 25 | 55.56% |
| No | 12 | 26.67% |
| Partially | 1 | 2.22% |
| Not sure | 0 | 0% |
| No opinion | 2 | 4.44% |
| Not Answered | 5 | 11.11% |

Additional comments

There were 29 responses to this part of the question.